

makes a difference



# **EFFICIENT CLEANING SOLUTION**

# HD 10/25-4 S

The HD 10/25-4 S cold water high-pressure cleaner in an upright construction style impresses with EASY!Force high-pressure gun, pressure switch control and Servo Control.













1.286-902.0

- Save time and energy: EASY!Force high-pressure gun and EASY!Lock quick-release fasteners
- Water-cooled three-phase motor
- Maximum impact pressure for stubborn dirt

Technical data		
EAN code		4054278158259
Supply voltage	Ph/V/Hz	3 / 400 / 50
Flow rate	I/h	500 - 1000
Inlet temperature	°C	60
Working pressure	bar / MPa	30 - 250 / 3 - 25
Max. pressure	bar / MPa	275 / 27.5
Connected load	kW	9.2
Weight (with accessories)	kg	68
Weight incl. packaging	kg	73.5
Dimensions (L × W × H)	mm	560 × 500 × 1090

Equipment		
Spray gun		EASY!Force Advanced
High-pressure hose	m	10
Spray lance	mm	1050
Power nozzle		
4-pole, three-phase motor with air and water cooling		•
3-piston axial pump		With ceramic pistons
Pressure switch-off		
Integrated water fine filter		•
Electronic motor protection with LED display		•
Oil level indicator		
Servo control		
Brass water inlet		-
Included in the scope of supply		

Included in the scope of supply.





# Save time and energy: EASY!Force high-pressure gun and EASY!Lock quick-release fasteners

- Fatigue-free work at last: the EASY!Force high pressure gun.
- EASY!Lock quick-release couplings: durable and robust. And five times faster than screws.



# Proven Kärcher quality

- 4-pole water-cooled electric motor.
- Robust brass cylinder head and ceramic piston.
- Reinforced, unbreakable plastic chassis.



# For increased safety

- Integrated electronics system for machine monitoring.
- Automatic switch-off in case of low voltage range or overvoltage.
- Switches off in case of leaks or phase failure.

# HDS 10/20-4 M

The most powerful 3-phase hot water high-pressure cleaner in the Kärcher middle class: HDS 10/20-4 M Classic. With 4-pole, water-cooled electric motor, 2 cleaning agent tanks and lots more.














# Order no.

1.071-905.0

- Economical ecolefficiency mode
- 2 cleaning agent tanks
   Three-phase motor: water-cooled

Technical data		
EAN code		4054278140278
Supply voltage	Ph/V/Hz	3 / 400 / 50
Flow rate	I/h	500 - 1000
Working pressure	bar / MPa	30 - 200 / 3 - 20
Temperature (for supply 12 °C)	°C	min. 80 - max. 155
Connected load	kW	7.8
Consumption of heating oil or gas at full load	kg/h	6.4
Consumption of heating oil in ecolefficiency mode	kg/h	5.1
Power cable	m	5
Fuel tank	1	25
Weight (with accessories)	kg	167.3
Weight incl. packaging	kg	179.3
Dimensions (L × W × H)	mm	1330 × 750 × 1060

Equipment		
Cleaning agent function		20 + 10 l tank
Spray gun		EASY!Force Advanced
High-pressure hose	m	10 / Longlife
Spray lance	mm	1050
Power nozzle		
ANTI!Twist		
Tanks for cleaning agents, calcification protection and fuel that can be filled from the outside		
Control panel with display light		
Pressure switch-off		
Pole reverse plug (3~)		
Service electronics with LED display		•
2 cleaning agent tanks		
Dry-running protection		
Included in the scope of supply		






## **Efficiency**

- In eco!efficiency mode, the machine operates in the most economical temperature range (60 °C) – with full water flow.
- The burner cycles are optimised to reduce fuel consumption by 20% compared to full-load operation.



## Maximum efficiency

- Proven and highly efficient burner technology.
- 4-pole electric motor with 3-piston axial pump.
- Water-cooled motor for a high performance and long service life.



### **Operational safety**

- The large, integrated water fine filter reliably protects the high-pressure pump against small dirt particles.
- The integrated exhaust gas thermostat switches off the drive motor if the emission temperature exceeds 300 °C.
- The Soft Damping System (SDS) compensates for vibration and pressure peaks in the high-pressure system.

# **KARCHER**

# **KM 70/20 C**

Compact push sweeper for indoor and outdoor use



## Order no.

1.517-106.0

- Roller brush driven by both wheels
- Push handle adjustable in 3 positions
- Roller brush and side brushes continuously adjustable

Technical data		
EAN code		4039784718029
Drive type		manual
Max. area performance	m²/h	2800
Working width	mm	480
Working width with 1 side brush	mm	700
Tank volume, gross/net	1	42 / 20
Weight (with accessories)	kg	22
Weight, ready to uset	kg	23
Package weight	kg	25.9
Packaging dimensions (L × W × H)	mm	795 / 400 / 935
Dimensions (L × W × H)	mm	1300 / 765 / 1035

•	





# Main sweeper roller drive

 The main sweeper roller is driven by both wheels - for excellent results when turning to the left or right.



# Adjustable push handle

- Excellent ergonomics thanks to three height positions.
- Foldable for space-saving storage.



# Large dirt hopper

 Ergonomic container handle for easy handling and emptying.

# KM 100/100 R BP

Comfortable, modern ride-on sweeper for professional use indoors and outdoors for areas from 6,000 m<sup>2</sup>/h to 7,800 m<sup>2</sup>/h.





## Order no.

# 1.280-103.0

- Automatic filter cleaning system
- Electric traction drive
- Emission-free operation

2	Technical data		
_	EAN code		4039784468573
	Traction drive		DC motor
	Drive- performance	V / kW	24 / 2.1
	Drive type		Electric
	Max. area performance	m²/h	6000
	Max. area performance with 2 side brushes	m²/h	7800
	Working width	mm	700
	Working width with 1 side brush	mm	1000
	Working width with two side brushes	mm	1300
	Battery capacity	Ah	240
	Battery voltage	V	24
	Battery runtime	h	max. 2.5
	Waste container	I	100
	Climbing ability	%	18
	Working speed	km/h	6
	Filter areas	m²	6
	Weight (with accessories)	kg	320
	Weight, ready to uset	kg	300
	Dimensions (L × W × H)	mm	2006 × 1005 × 1343

EAN code		4039784468573
Traction drive		DC motor
Drive- performance	V / kW	24 / 2.1
Drive type		Electric
Max. area performance	m²/h	6000
Max. area performance with 2 side brushes	m²/h	7800
Working width	mm	700
Working width with 1 side brush	mm	1000
Working width with two side brushes	mm	1300
Battery capacity	Ah	240
Battery voltage	V	24
Battery runtime	h	max. 2.5
Waste container	I	100
Climbing ability	%	18
Working speed	km/h	6
Filter areas	m²	6
Weight (with accessories)	kg	320
Weight, ready to uset	kg	300
Dimensions (L × W × H)	mm	2006 × 1005 × 1343

vv	neers,	поп	-IIIai r	illig
	Included	in the	scope of	supply.

switched off

Polyester round filter Filter cleaning manual Filter cleaning automatic Main sweeper roller, floating Suction volume regulation

Coarse dirt flap

Suction Outdoor use Indoor use **Battery indicator** Elapsed time counter Sweeping function, can be

Overhead sweeping principle Forwards traction drive Backwards traction drive

5
7
m
0
'n
2023
2
0
$^{\circ}$
2
``
80
28
$\leftarrow$
BB
2
8
$^{1}$
_
00
$\stackrel{\sim}{\sim}$
<
5
_



# BD 90/160 R Classic Bp

Simple to operate, user-friendly and very reliable: Our new scrubber drier BD 90/160 R Classic Bp provides high functionality with an optimum price/performance ratio.













- 1 Large battery compartment to hold a 300 Ah battery
- Enables uninterrupted work for up to 6 hours.
- High cleaning performance per battery charge.

- 3 Anti-skid wheels
- Prevents slipping on wet floors.
- Increases safety for the user.

# 2 High suction power (700 watts)

- Reduces residual water on cleaned areas.
- High suction power for dry floors.

- 4 Ergonomic design, designed for the Asian market.
- Steering wheel and seat can be adapted to the user.
- Maximum flexibility.

# **TECHNICAL DATA AND EQUIPMENT**



# BD 90/160 R Classic Bp

Technical data		
Order no.		1.246-041.0
EAN code		4054278680743
Brush working width	mm	900
Working width, vacuuming	mm	1200
Fresh/dirty water tank	1	160 / 160
Theoretical area performance	m²/h	5400
Brush speed	rpm	100-190
Brush contact pressure	g/cm²	-30 /
Battery voltage	V	36
Battery capacity	Ah	300
Weight (with accessories)	kg	370
Dimensions (L × W × H)	mm	1740 × 970 × 1445
Equipment		

Equipment			
Disc brush			
Powerful traction drive			
Automatic water stop			
Dose	-		
Parking brake	•		
Adjustable steering wheel			
Solenoid valve	•		
2-tank system			

■ Included in the scope of supply.



# **CITY SWEEPER MCM 600**

With the MCM 600 vacuum sweeper, municipalities and industry have a system for all sweeping requirements – particularly when high sweeping capacities without dust dispersion are required.



## Order no.

1.999-052.0

- Synchronised all-wheel steering
- Ergonomic and comfortable cab
- Patented hydraulic system
- All driving and operating functions are easy to operate
- Hydrostatic, electronically controlled drive with load sensing

Technical data		
Drive type		Diesel
Drive- performance	(kW/hp)	115 / 156
Diesel particulate filter		yes
Emissions standard		Euro 6
max. Speed	(km/h)	40
Working speed	(km/h)	20
Climbing ability	(%)	25
Working width with two side bru	ushes (mm)	3600
Waste container	(I)	6000
Fresh water tank	(1)	500
Emptying height	(mm)	1340
Turning radius	(mm)	5100
Weight, empty	(kg)	8300
Total permissible weight	(kg)	13000
Dimensions (L x W x H)	(mm)	5400 x 2050 x 2920

### Equipment

- Waste container: 6000 I
- Water tank: 500 I
- Included in the scope of supply.



# **DRY ICE BLASTER IB 7/40 Classic**

The Ice Blaster IB 7/40 Classic is a high-performance dry ice blaster that impresses in hard daily use with secure and convenient handling, easy manoeuvrability and reliable operation.



### Order no.

1.574-001.0

- Clear display
- Automatic residual ice discharge
- Integrated oil and water separator

Technical data		
Connected load	(kW)	0.6
Compressed air connection		Claw coupling (DIN 3238)
Casing / frame		Stainless steel (1.4301)
Air pressure	(bar/MPa)	2 - 10 / 0.2 - 1
Air quality		Dry & oil-free
Air flow	(m³/min)	0.5 - 3.5
Sound pressure level	(dB(A))	99
Dry ice capacity	(kg)	15
Dry ice pellets (diameter)	(mm)	3
Dry ice consumption	(kg/h)	15 - 50
Number of current phases	(Ph)	1
Frequency	(Hz)	50 - 60
Voltage	(V)	220 - 240
Weight without accessories	(kg)	93
Weight (with accessories)	(kg)	75
Dimensions (L x W x H)	(mm)	768 x 510 x 1096

■ Grease for nozzle threads ■ Grease for nozzle threads ■ Flat jet nozzle ■ Open-end wrench (for changing nozzles): 2 piece(s) ■ Spray hose with electrical control cable and quick coupling ■ Jet gun (ergonomic and safe) ■ Electronic control system ■ Oil and water separator ■ Tool bag Included in the scope of supply.





# Clear display

 Easy to read off the values set; ease of operation thanks to large buttons and electronic control system.



# Automatic residual ice discharge

 The ability to empty the residual ice tank at the touch of a button prevents the device from icing up once work is complete.



Integrated oil and water separator

■ No icing up of the device.

# KARCHER

# **KM 120/250 R D CLASSIC**

The KM 120/250 R D Classic is an entry-level machine in the industrial sweepers class. It is robust, low-consumption, powerful and fitted with full hydraulic diesel traction drive.



Order no. 1.186-000.0

- Robust steel chassis for tough industrial applications
- Simple brush roller replacement without tools
- Large pocket filter for dust-free work in dusty environments

Technical data		
EAN code		4054278328027
Drive type		Diesel
Traction drive		Four-stroke engine
Motor manufacturer		Yanmar
Drive- performance	kW	15.8
Max. area performance	m²/h	10800
Working width	mm	900
Working width with 1 side brush	mm	1200
Working width with two side brushes	mm	1500
Waste container	1	250
Climbing ability	%	18
Working speed	km/h	9
Filter areas	m <sup>2</sup>	6
Weight (with accessories)	kg	883
Weight, ready to uset	kg	800
Weight incl. packaging	kg	883
Dimensions (L × W × H)	mm	2082 × 1250 × 1450

Equipment		
Pocket filter		
Filter cleaning manual		
Main sweeper roller adjustable	•	
Main sweeper roller, floating		
Power steering	•	
Suction volume regulation		
Dustpan principle	•	
Forwards traction drive		
Backwards traction drive	•	
Suction	•	
Hydr. high dump	•	
Outdoor use		
Elapsed time counter	•	
Sweeping function, can be switched off	•	
Wheels, solid rubber	•	
Side brush, automatically swings out	•	
Included in the scope of supply		

Included in the scope of supply.

# KARCHER

# **HD 9/50-4 CAGE**

This product uses up to 500 bar of pressure to remove even the most stubborn dirt. The robust cage design provides all-round protection and enables safe crane loading. With sack-trolley principle for easy transportation.











### Order no.

- Robust industrial gun
- Dry run protection (optional)

Technical data		
EAN code		4039784731011
Working pressure	bar / MPa	150 - max. 500 / 15 - max. 50
Flow rate	I/h	500 - 900
Inlet temperature	°C	max. 60
Fuel		Electric
Engine rating	kW	15
Supply voltage	Ph / V / Hz	3 / 400 / 50
Pump type		Maximum performance Kärcher crankshaft pump
Weight without accessories	kg	150
Weight (with accessories)	kg	195
Dimensions (L × W × H)	mm	930 × 800 × 920

Equipment		
High-pressure hose	m	10 / Heavy duty
Spray gun		Industrial trigger gun
Stainless steel spray lance	mm	700
Flat jet nozzle		-
Safety valve		
Elapsed time counter		
Included in the scope of supply.		





# High-performance crankshaft pump

 Reliable and durable Kärcher high-performance crankshaft pump ensures optimal pressure.



## Safe storage

 Accessories and tools are stored in a protected compartment. This means that everything is always in its place.

# **HD 18/50-4 CAGE ADV**

The most powerful machine in our UHP compact class: The compact HD 18/50-4 Cage Advanced with automatic pressure relief valve and maximum flexibility for a wide range of applications.







Order no.

1.367-162.0


- Automatic pressure relief
- Booster pump (optional)Water shortage protection as standard

	4054278223353
bar / MPa	max. 500 / max. 50
I/h	1800
°C	max. 60
	Electric
kW	30
Ph / V / Hz	3 / 380 / 415 / 50
	Crankshaft
kg	307
kg	321.3
kg	328.7
mm	747 × 1317 × 1093
	I/h °C  kW  Ph / V / Hz  kg  kg  kg

Users must receive training on this device.

Equipment		
High-pressure hose	m	20 / Heavy duty
Spray gun		Industrial trigger gun
Stainless steel spray lance	mm	700
Flat jet nozzle		
Safety valve		
Elapsed time counter		
■		

Included in the scope of supply.





# Pressure relief valve

- The pressure relief valve reduces the pressure in the hose, so it remains flexible when the trigger gun is closed.
- Prevents any sudden recoil for the user, as the pressure is built up slowly when pulling the trigger gun.
- Significant improvement in handling, for example, makes it easier to switch between working areas.



# **Outstanding mobility**

- Large wheels, as well as an optimum centre of gravity secure a high degree of mobility for the machine - despite its size.
- A practical crane hook allows simple transport, also over rough terrain.

# **HD 13/35-4 CAGE**

This product uses up to 350 bar of pressure to remove even the most stubborn dirt. The robust cage design provides all-round protection and enables safe crane loading. With sack-trolley principle for easy transportation.









# Order no.

### 1.367-154.0

- Robust industrial gun
- Dry run protection (optional)

Technical data		
EAN code		4039784730984
Working pressure	bar / MPa	100 - max. 350 / 10 - max. 35
Flow rate	l/h	500 - 1300
Inlet temperature	°C	max. 60
Fuel		Electric
Engine rating	kW	15
Supply voltage	Ph / V / Hz	3 / 400 / 50
Pump type		Maximum performance Kärcher crankshaft pump
Weight without accessories	kg	160
Weight (with accessories)	kg	195
Dimensions (L × W × H)	mm	930 × 800 × 920

Users must receive training on this device.

Equipment		
High-pressure hose	m	10 / Heavy duty
Spray gun		Industrial trigger gun
Stainless steel spray lance	mm	700
Flat jet nozzle		
Safety valve		•
Elapsed time counter		

Included in the scope of supply.



# Please contact us for more information:

#### **Ahmedabad**

Regus Business Centre, Office No-314, East Wing B Wing Privilon, 3rd Floor, S.G. Highway. Ahmedabad-380 054 Gujarat

#### **Hvderabad**

Office No 446,448,449, 1-10-39 to 44, Level 4-5, Gumidell, Commercial Complex. Old Airport Road, Begampet, Hyderabad-560 016. Telangana

#### Kochi

Awfis Space Solutions, Mezhukkattil Matrix, Chittoor Road, Shenoys, Mullassery Canal Junction, Ernakulam Kochi- 682011

#### Noida

A-42/4, Sector-62 Noida-201 309. Uttar Pradesh

### Bengaluru

504 Stage, 4th Block, 1st. 100ft Outer Ring Road (Service Road), HBR Layout (Near Vijaya Bank). Bangalore-560 043, Karnataka

### Indore

Regus - 718, 7th Floor, Maloo - 01 Near Velocity, Ring Road Indore - 452010 Madhya Pradesh

### Kolkata

4th Floor, Shree Manjari Building, 8/1A. Sir William Janes Sarani Kolkata-700071. West Bengal

#### **Pune**

Regus Platinum Towers Office No. 836, 8th Floor 1 Naylor Road, Pune-411001. Maharashtra

#### Chandigarh

Office No-433, Level-4, Tower A, Godrej eternia, Plot number 70. Industrial Area Phase-1 Chandigarh-160 002

#### Jaipur

Office NO.605, 6th floor. Tonk Road & 82 Bypass Junction, Sector B-4, Near Airport, Jaipur-302018. Rajasthan

### Mumbai

A 206 & B 009. Punit Industrial Estate. TTC industrial Area, Thane Belapur Road, Turbhe, Navi Mumbai-400 705. Maharashtra

#### Vadodara

CS, 3rd Floor, Alembic 1965. Alembic City, Gorwa-Alembic Road, Vadodara 390 003. Gujarat

### Chennai

No. 54. Alappakkam Main Road, Maduravoyal, Chennai 600 095

## **Jamshedpur**

Offie No JSP-01 Fair deal Complex, 1st Floor, Main Road, Bistupur, Jamshedpur-831.001. **Jharkhand** 

# **Gurugram**

GF-147-E Block, Sushant Shopping Arcade. Sushant Lok-1, Gurugram -122002, Haryana



Facebook



**Instagram** 



Linkedin





Youtube